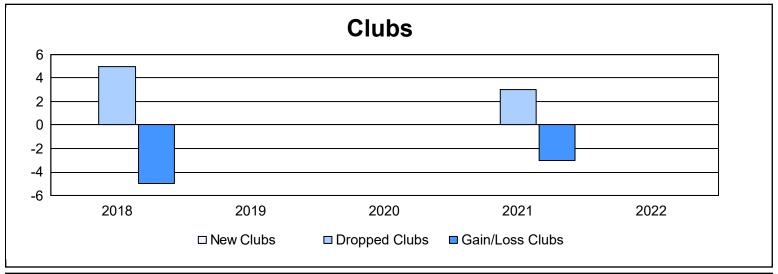
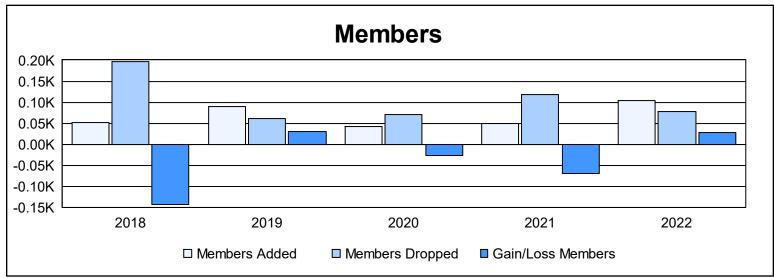
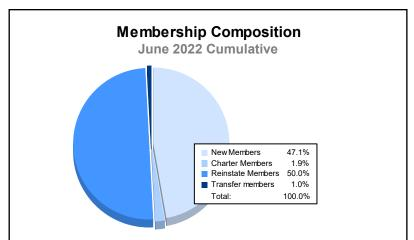
District 8 O

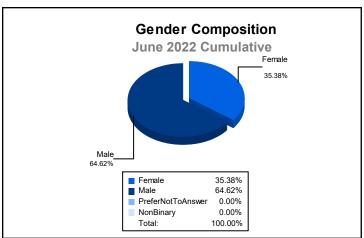
As of June 2022 Cumulative

Year	New Clubs	Dropped Clubs	Gain/ Loss Clubs	New Members	Charter Members	Reinstate Members	Transfer Members	Total Member Added	Total Members Dropped	Gain/ Loss Members
2017-2018	0	5	-5	50	0	2	0	52	196	-144
2018-2019	0	0	0	68	0	20	2	90	60	30
2019-2020	0	0	0	37	0	4	1	42	70	-28
2020-2021	0	3	-3	25	0	25	0	50	119	-69
2021-2022	0	0	0	49	2	52	1	104	77	27
Average	0	2	-2	46	0	21	1	68	104	-37









MBR0065 Page 2 of 2 8/10/2022 3:04:54PM